



LEVEL 1 TOP NOTCH FUNDAMENTALS UNIT 5

UNIT 5

- STUDENT BOOK: Practice the vocabulary on page 36, 38 and 40. (Practica el vocabulario en las páginas 36, 38 y 40)
- STUDENT BOOK: Go to the vocabulary booster, page 127 and write 5 statements about the events. (Observa el vocabulary booster en la página 127 y escribe 5 oraciones de los eventos)



UNIT 5

• STUDENT BOOK: Do the guided writing practice, unit 5 on page 147 (writing booster). (Escribe acerca de los eventos en la página 147 del writing booster, unidad 5)



UNIT 5

- ENGLISH PORTAL AND STUDENT BOOK: Listen to the audios from unit 5 in your student's book. (Escucha todos los audios del libro del estudiante de la unidad 5)
- ENGLISH PORTAL: Do the unit 5 listening and reading activities (Realiza las actividades de comprensión auditiva y lectora de la unidad 5 en el portal de Pearson)



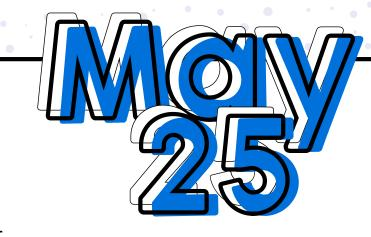
UNIT 5

• STUDENT BOOK: Look at the grammar presentation on pages 38 and 41 and try to complete some of the GRAMMAR PRACTICE exercises in your book. (Analiza la presentación de la gramática en las paginas 38 y 41 y trata de completar los ejercicios de GRAMMAR PRACTICE)



UNIT 5

- ENGLISH PORTAL: Do grammar and vocabulary activities from unit 5 (Realiza las actividades de gramática y vocabulario de unidad 5)
- STUDENT BOOK: Answer grammar booster unit 5 page 138 to practice more. (Contesta en la sección grammar booster la página 138 unidad 5 para practicar más.)



UNIT 5

- STUDENT BOOK: Look at the vocabulary on page 38 (Observa el vocabulario en la página 38)
- STUDENT BOOK AND THE ENGLISH PORTAL: Listen to the audio on the English Portal (2:23) and answer exercise 2 on page 38, LISTENING COMPREHENSION, then do exercise 3 (2:24) (Escucha el audio en el portal (2:23) y (2:24) contesta ejercicio 2 y 3 de la página 38.)



UNIT 5

- STUDENT BOOK: Look at the vocabulary on page 40 (Observa el vocabulario en la página 40)
- STUDENT BOOK AND THE ENGLISH PORTAL: Listen to the audio on the English Portal (2:30) and answer exercise 4 on page 40, LISTENING COMPREHENSION (Escucha el audio en el portal (2:30) contesta ejercicio 4 de la página 40.)



UNIT 5

- ENGLISH PORTAL AND STUDENT BOOK: Listen to the audio from the reading on page 42 in your student's book on the portal (2:34) (Escucha el audio del Reading de la página 42)
- STUDENT BOOK: Complete Exercises 2: READING COMPREHENSION on page 42 (Contesta Ejercicio 2 en la pagina 42)



UNIT 5

• REVIEW: Talk about the events in the picture on page 43. Record yourself with your cell phone. (Habla acerca de los eventos en la imagen en la página 43, graba tu discurso con tu celular)



UNIT 5

• Work on the workbook pages from unit 5, 23-28. (Trabaja en el workbook en todas las páginas de la unidad 5.)









LEVEL 2 TOP NOTCH FUNDAMENTALS UNIT 12

UNIT 12

- STUDENT BOOK: Practice the vocabulary on pages 96, 98 and 100
- STUDENT BOOK AND ENGLISH PORTAL: Listen to the audio on the English Portal (4:38) and answer exercise 3, LISTENING COMPREHENSION on page 96
- STUDENT BOOK: Go to the vocabulary booster page 132, Unit 12. Describe one of the people. Write three statements.



UNIT 12

- STUDENT BOOK AND ENGLISH PORTAL: Look at the vocabulary on page 98 and listen to the audio on the English Portal (4:42) and practice, VOCABULARY on exercise 3, on page 98.
- STUDENT BOOK AND ENGLISH PORTAL: Listen to the audio on the English Portal (4:44) and complete exercise 4, LISTENING COMPREHENSION, on page 99.



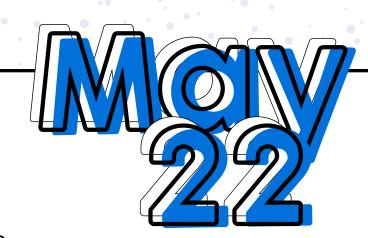
UNIT 12

- STUDENT BOOK: Look at the grammar presentation on pages 97 and 100
- STUDENT BOOK: Complete the GRAMMAR PRACTICE exercises on pages 97 and 101



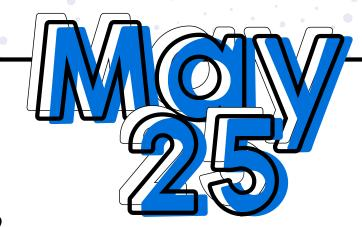
UNIT 12

- ENGLISH PORTAL: Do grammar and vocabulary activities
- STUDENT BOOK: Answer grammar booster unit 12 pages 143 and 144 to practice more



UNIT 12

- STUDENT BOOK: Go to the READING on page 102
- STUDENT BOOK AND ENGLISH PORTAL: Listen to the audio (4:55) on the portal in unit 12 and read at the same time.
- STUDENT BOOK: Do exercise 2, READING COM-PREHENSION on page 102.



UNIT 12

- STUDENT BOOK AND ENGLISH PORTAL: Listen to the audios from unit 12 in the student's book
- ENGLISH PORTAL: Do listening and reading activities
- STUDENT BOOK AND ENGLISH PORTAL: Look at vocabulary on page 100 and listen to the audio on the English Portal (4:51) and answer exercise 5, LISTENING COMPREHENSION on page 101



UNIT 12

• STUDENT BOOK AND ENGLISH PORTAL: NOW YOU CAN on page 97. Read and listen to the conversations. Write a similar conversation using the Recycled Language below. Practice your conversation with a classmate on your cell phone.



UNIT 12

• STUDENT BOOK AND ENGLISH PORTAL: NOW YOU CAN on page 99. Read and listen to the conversations. Write a similar conversation using the pictures for ideas. Practice your conversation with a classmate on your cell phone.



UNIT 12

- STUDENT BOOK: REVIEW, create a conversation for each picture on page 103. Read your conversations and record yourself with your cell phone.
- STUDENT BOOK: Do writing activity on student's book page 103 (Describe someone you know) *Check guided writing practice unit 12 on page 149 (writing booster).







UNIT 12

Work on workbook pages 71 - 76





LEVEL 3 TOP NOTCH 1 UNIT 4



UNIT 4

- STUDENT BOOK: PREVIEW. Look at the menu on page 38 and circle the new words. Look them up in a dictionary to check their meaning.
- STUDENT BOOK: NOTEPADDING: Write the name of at least one dish from Mexico for each category, exercise D on page 38.



UNIT 4

- STUDENT BOOK AND ENGLISH PORTAL: Exercise E on page 39. PHOTO STORY. Read and listen to the audio (2:21) from the portal.
- STUDENT BOOK: Do Exercise F, INFER MEANING on page 39.
- STUDENT BOOK: SPEAKING on page 39. Practice ordering. Call your classmate and practice ordering from a restaurant.



UNIT 4

- STUDENT BOOK: Practice the vocabulary on pages 38, 40, 44 and 46
- Do the guided writing practice, unit 4 on pages 143-144 (writing booster).
- Write a short article for a travel blog about foods in your country, page 48.



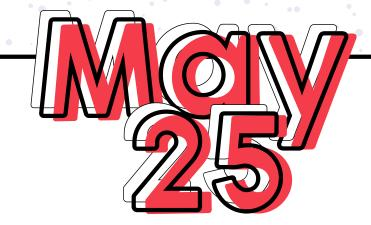
UNIT 4

- ENGLISH PORTAL AND STUDENT BOOK: Listen to the audios from unit 4 in the student's book
- ENGLISH PORTAL: Do the listening and reading activities from unit 4.



UNIT 4

- STUDENT BOOK: Look at the grammar presentation on pages 40 and 42.
- ENGLISH PORTAL: Complete the GRAMMAR PRACTICE exercises on pages 41, 42 and 43 in your book.



UNIT 4

- ENGLISH PORTAL: Do grammar and vocabulary activities from unit 4 on the English Portal.
- STUDENT BOOK: Answer grammar booster unit 4 (exercises A, B, C and D) pages 128-129 to practice more.



UNIT 4

- STUDENT BOOK AND THE ENGLISH PORTAL: Look at vocabulary on page 38 and 44
- STUDENT BOOK AND THE ENGLISH PORTAL: Listen to the audios on the English Portal (2:23 and 2:24) and answer exercises A and B, LISTENING COM-PREHENSION on pages 44 and 45



UNIT 4

- ENGLISH PORTAL AND STUDENT BOOK: Listen to the audio (2:32) from the reading on page 46 in your student's book.
- STUDENT BOOK: Complete Exercise A: UNDER-STAND FROM CONTEXT on page 47
- STUDENT BOOK: DISCUSSION page 47, Talk about food and health. Suggest healthy eating tips. Use your cell phone to record your answer.



UNIT 4

- STUDENT BOOK: Do the REVIEW on page 48. Exercises A, B, C and D. Listen to the audio for exercise A on the English portal (2:33).
- Work on workbook pages 31-39 from unit 4



UNIT 4

• Work on workbook pages 31-39 from unit 4









LEVEL 4 TOP NOTCH 1 UNIT 9

UNIT 9

- STUDENT BOOK: PREVIEW: Practice the vocabulary on page 98
- STUDENT BOOK: Complete Exercise A on page 98. Look at Exercise B and call or send voice mails to your partner on WhatsApp to ask questions about each schedule.



UNIT 9

• STUDENT BOOK: Look at the PHOTO STORY on page 99 listen to the story on the portal (5:02) and answer exercises D and E on the same page.

STUDENT BOOK: SPEAKING section on page 99, complete the chart with the means of transportation you prefer for each occasion. Talk about it! Record yourself on your cell phone



UNIT 9

- STUDENT BOOK: Practice the vocabulary on pages 100, 102, 104 and 106
- STUDENT BOOK: Complete the conversations, exercise B on page 100 with the vocabulary
- STUDENT BOOK: Complete the pre-flight instructions, exercise B on page 104 with the vocabulary



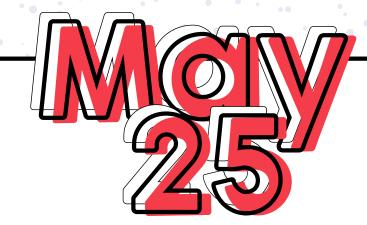
UNIT 9

- Do the guided writing practice, unit 9 on pages 147-148 (writing booster).
- Write two paragraphs one about your most recent trip and the other about your next trip on page 108.



UNIT 9

• STUDENT BOOK: Look at the grammar presentation on pages 100 and 102. Then answer exercises of grammar practice on pages 100, 101 and 102.



UNIT 9

- STUDENT BOOK AND THE ENGLISH PORTAL: Do grammar and vocabulary exercises.
- STUDENT BOOK: Go to the NOW YOU CAN section on page 101, look at the conversation and write a similar one.



UNIT 9

• ENGLISH PORTAL AND STUDENT BOOK: Listen to the audio on the portal (5:11) on page 104 and practice it. Listen to the audio (5:13) on the same page and answer Exercise A: LISTEN FOR DETAILS and Exercise B: LISTEN TO UNDERSTAND on page 105.



UNIT 9


• STUDENT BOOK AND ENGLISH PORTAL: Look at the vocabulary on page 106 and practice it. Then listen to the audio on the portal (5:18) and answer exercise B on the same page. Then read the text and listen to the audio (5:19) at the same time, then do the CRITICAL THINKING exercise on page 107.



UNIT 9

• STUDENT BOOK AND ENGLISH PORTAL: NOW YOU CAN on page 103. Write a similar conversation using the tickets for arrival information. Practice your conversation with a classmate on your cell phone.







UNIT 9

• Work on workbook pages 77 - 84





LEVEL 5 TOP NOTCH 2 UNIT 4

UNIT 4

- STUDENT BOOK: Look at the vocabulary on pages 38, 40, 42, 44, 46 and practice it.
- THE ENGLISH PORTAL: Do listening and reading exercises.
- STUDENT BOOK: Look at the survey on page 38, answer it and talk about your experiences with a partner, record your answers with your phone.



UNIT 4

- STUDENT BOOK AND THE ENGLISH PORTAL: Look at the photo story on page 39, listen to the audio (2:20) and read it at the same time.
- STUDENT BOOK: Answer activities D and E on page 39 using the photo story.
- STUDENT BOOK: Discuss an accident you know about, answer questions on page 39.



UNIT 4

- STUDENT BOOK: Look at grammar presentations on pages 40 and 42.
- STUDENT BOOK AND THE ENGLISH PORTAL: Do grammar and vocabulary exercises.
- STUDENT BOOK: Complete the grammar exercises on pages 41 and 43.
- STUDENT BOOK: Answer the grammar booster unit 4 pages 131- 132.

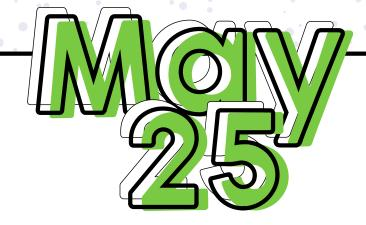


UNIT 4

- STUDENT BOOK: Look at vocabulary on page 44.
- STUDENT BOOK: Listen to the audio on the portal (2:31) and answer exercises A and B on page 44.
- STUDENT BOOK: Rent a car, read the cards on page 45 and choose the best car for those people exercise A. Then Plan a trip, Notepadding exercise B. Record your answers with your cellphone.

UNIT 4

Work on workbook pages 27- 30



UNIT 4

- STUDENT BOOK: Look at vocabulary on page 46 and practice it. Then read the text below and listen to the audio (2:34) while you follow by reading it.
- STUDENT BOOK: Answer the activities A and B on page 47 using the previous text.



UNIT 4

• STUDENT BOOK: Write a short paragraph about the differences between good and bad drivers exercise on page 48 (writing section), include language and vocabulary from previous pages use and answer exercises on page 146 to guide your writing (writing booster).



UNIT 4

- STUDENT BOOK AND THE ENGLISH PORTAL: Look at the pictures on page 41 exercise B, then listen to the audio (2:22) to answer it.
- STUDENT BOOK: Look at the vocabulary on page 42, then complete exercise B on the same page.
- STUDENT BOOK: Describe a car problem, NOW YOU CAN, answer exercises A and B.



UNIT 4


• STUDENT BOOK: Answer the review on page 48 Exercises A, B, C and D. Listen to the audio for exercise A on the portal (2:35).



UNIT 4

• Work on workbook pages 31-35









LEVEL 6 TOPNOTCH 2 UNIT 9

UNIT 9

- STUDENT BOOK: Look at the vocabulary on pages 98, 100, 104, 106 and practice it.
- THE ENGLISH PORTAL: Do listening and reading exercises.
- STUDENT BOOK: Look at the poster on page 98, and talk about your questions on exercises A & B with a partner, record your answers with your phone.



UNIT 9

- STUDENT BOOK AND THE ENGLISH PORTAL: Look at the photo story on page 99, listen to the audio (5:02) and read it at the same time.
- STUDENT BOOK: Answer activities D on page 99 using the photo story.
- STUDENT BOOK: Discuss about computer problems, answer questions on page 99 (speaking section).



UNIT 9

- STUDENT BOOK: Look at grammar presentations on pages 101 and 102.
- STUDENT BOOK AND THE ENGLISH PORTAL: Do grammar and vocabulary exercises.
- STUDENT BOOK: Complete the grammar exercises on pages 101 and 102.
- STUDENT BOOK: Answer the grammar booster unit 4 pages 139-140.



UNIT 9

UNIT 9

- STUDENT BOOK: Look at vocabulary on page 104.
- STUDENT BOOK: Listen to the audio on the portal (5:12) and answer exercises A and B on page 104.
- STUDENT BOOK: NOW YOU CAN, Complete the survey on page 105, then think about your answers and record your conclusions with your phone.

STUDENT BOOK AND THE ENGLISH PORTAL: Look

STUDENT BOOK: Discuss the impact of the

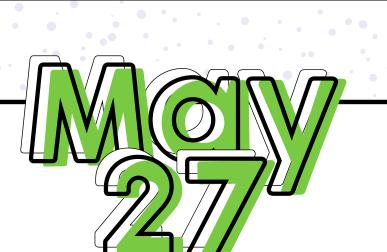
at the vocabulary on page 100, then listen to the

internet, NOW YOU CAN, answer exercises A and



UNIT 9

• Work on workbook pages 74- 78



UNIT 9

• STUDENT BOOK: Write a short paragraph about the benefits and the problems of the internet exercise on page 108 (writing section), include language and vocabulary from previous pages use and answer exercises on page 151-152 to guide your writing (writing booster).



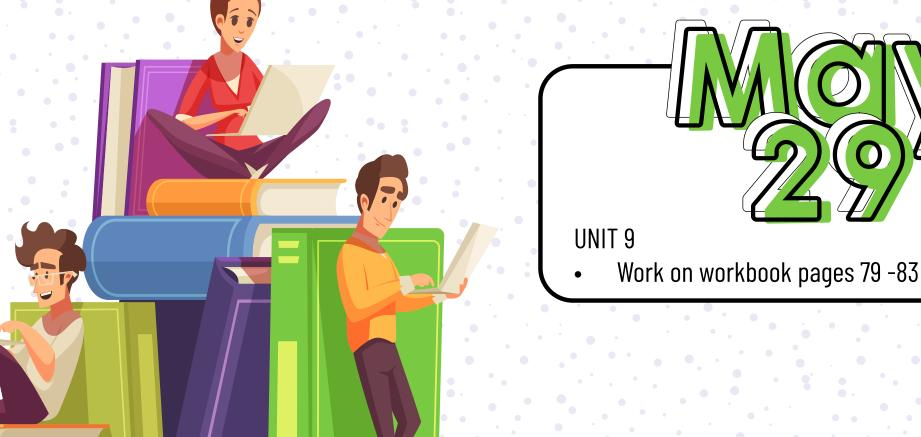
UNIT 9

- STUDENT BOOK: Look at vocabulary on page 106 and practice it. Then read the text below and listen to the audio (5:14) while you follow by reading it.
- STUDENT BOOK: Answer the activities A and B on page 106 using the previous text.



UNIT 9

• STUDENT BOOK: Answer the review on page 108 Exercises A, B, C and D. Listen to the audio for exercise A on the portal (5:15).





audio (5:07) to answer exercise B.





LEVEL 7 TOP NOTCH 3 UNIT 4

UNIT 4

- STUDENT BOOK: PREVIEW, Look at the books on page 38. Reading for pleasure, and the vocabulary below. Then answer questions on exercise B and record the answers with your phone.
- STUDENT BOOK AND ENGLISH PORTAL: Exercise C on page 39. PHOTO STORY. Read and listen to the audio (2:20) from the portal.
- STUDENT BOOK: Do Exercise D, THINK AND EXPLAIN and also exercise E on page 39.



UNIT 4

- STUDENT BOOK: Look at the charts on page 39 and fill them in. Then write on your notebook the answers for the questions, then discuss them with a friend. Also answer exercises E and speaking (A&B) part.
- ENGLISH PORTAL AND STUDENT BOOK: Listen to the audios from unit 4 in the student's book
- ENGLISH PORTAL: Do the listening and reading activities from unit 4.



UNIT 4

- STUDENT BOOK: Look at the grammar presentation on pages 40 and 42.
- ENGLISH PORTAL: Complete the GRAMMAR PRACTICE exercises A, B and C on page 40, 42 and 43 in your book.
- ENGLISH PORTAL: Do grammar and vocabulary activities from unit 4 on the English Portal.
- STUDENT BOOK: Answer grammar booster unit 4 pages 131- 133 to practice more.



UNIT 4

- ENGLISH PORTAL AND STUDENT BOOK: Look at the vocabulary on page 44 and listen to the audio (2:27) and practice it. Answer exercise B Explain your answers on your notebook.
- ENGLISH PORTAL AND STUDENT BOOK: Listen to LISTENING audio (2:28)from the COMPREHENSION exercise on page 44 in your student's book and take notes.



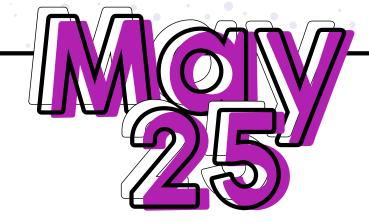
UNIT 4

Work on the workbook pages from unit 4, 33-37



UNIT 4

- STUDENT BOOK: NOW YOU CAN, Discuss reading online, answer the questions on page 47 and explain why, use strong reasons, record yourself.
- STUDENT BOOK: Write a review of something you read, Writing exercise on page 48 use the writing booster to help you page 149.



UNIT 4

- STUDENT BOOK AND THE ENGLISH PORTAL: look at the text on page 46, listen to the audio (2:29) at the same time.
- STUDENT BOOK: Answer exercise A and B on page 47, use the text on page 46.



UNIT 4

STUDENT BOOK: Do the REVIEW on page 48. Exercises A, B, and C. Listen to the audio for exercise A on the English portal (2:30).



- STUDENT BOOK: NOW YOU CAN, Answer questionnaire on page 45, compare your answers with a partner using your cellphone.
- STUDENT BOOK: NOW YOU CAN on page 45, Recommend a book, do activities A and conversation activator practice the conversation with a partner.



UNIT 4

Work on the workbook pages from unit 4, 38 - 43









LEVEL 8 TOP NOTCH 3 UNIT 9

UNIT 9

- STUDENT BOOK: PREVIEW, Look at the survey on page 98, and answer it. Then answer questions on exercise B and record the answers with your phone.
- STUDENT BOOK AND ENGLISH PORTAL: Exercise C on page 99. PHOTO STORY. Read and listen to the audio (5:03) from the portal.
- STUDENT BOOK: Do Exercise D and also exercise E on page 99.



UNIT 9

- STUDENT BOOK: Look at the questions on page 99 (speaking part) Discussion topics, answer them and record your answers with your phone.
- ENGLISH PORTAL AND STUDENT BOOK: Listen to the audios from unit 9 in the student's book
- ENGLISH PORTAL: Do the listening and reading activities from unit 9.



UNIT 9

- STUDENT BOOK: Look at the grammar presentation on pages 100 and 103.
- ENGLISH PORTAL: Complete the GRAMMAR PRACTICE exercises A, B on page 100, and 103 in your book.
- ENGLISH PORTAL: Do grammar and vocabulary activities from unit 9 on the English Portal.
- STUDENT BOOK: Answer grammar booster unit 9 pages 141- 142 to practice more.



UNIT 9

- ENGLISH PORTAL AND STUDENT BOOK: Look at the vocabulary on page 106 and listen to the audio (5:17) and practice it. Answer exercise B Explain your answers on your notebook.
- ENGLISH PORTAL AND STUDENT BOOK: Listen to the audio (5:18) from the LISTENING COMPREHENSION exercise on page 107 in your student's book, then answer exercise LISTEN TO SUMMARIZE on your notebook.



UNIT 9

Work on the workbook pages from unit 9, 88-91



UNIT 9

- STUDENT BOOK AND THE ENGLISH PORTAL: Look at the vocabulary on page 102, listen to the audio to practice it (5:13). Then listen to the audio (5:14) to answer exercises B and C on page 103.
- STUDENT BOOK: NOW YOU CAN, Propose solutions to global problems on page 105, answer exercises A, B and C.



UNIT 9

- STUDENT BOOK AND THE ENGLISH PORTAL: look at the text on page 104, listen to the audio (5:16) at the same time.
- STUDENT BOOK: Answer exercise A and B on page 105, use the text on page 104.



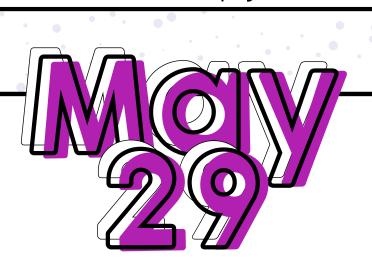
UNIT 9

- STUDENT BOOK: Do the REVIEW on page 108. Exercises A, B, C and D. Listen to the audio for exercise A on the English portal (5:19).
- STUDENT BOOK: Write about one of the issues presented on page 108 Writing exercise, use the writing booster to help you page 152-153.




UNIT 9

- STUDENT BOOK: NOW YOU CAN, Answer questionnaire on page 101, compare your answers with a partner using your cellphone.
- STUDENT BOOK AND THE ENGLISH PORTAL: Look at the vocabulary on page 100, listen to the audio (5:05) to answer exercise B on page 100.



UNIT 9

• Work on the workbook pages from unit 9, 92 - 95









LEVEL 9 SUMMIT 1 UNIT 4



UNIT 4

- STUDENT BOOK: PREVIEW, Look at the poster on page 38. Match each quotation with the people. Then look at vocabulary on exercise B, then answer exercise C record your answers with your phone.
- STUDENT BOOK AND ENGLISH PORTAL: Exercise D on page 39. SPOTLIGHT Read and listen to the audio (2:16) from the portal.
- STUDENT BOOK: Do Exercise E and also exercise F on page 39.

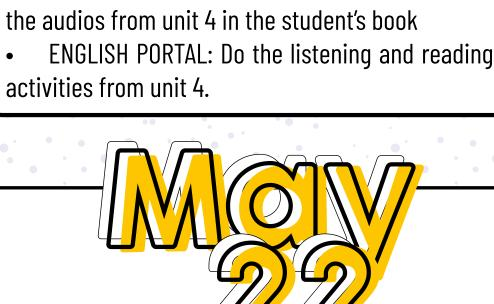


UNIT 4

- ENGLISH PORTAL AND STUDENT BOOK: Look at the vocabulary on page 46 and listen to the audio (2:25) and practice it. Answer exercise B on your book.
- **ENGLISH PORTAL AND STUDENT BOOK: Listen to** the audio (2:26) from the LISTENING exercise on page 46 in your student's book. Answer exercises C, D and E.

UNIT 4

- STUDENT BOOK AND THE ENGLISH PORTAL: Look at the vocabulary on page 40, practice it, then answer exercise B listening to the audio (2:20).
- STUDENT BOOK: APPLY THE VOCABULARY page 41, exercise D, work with a partner using your phone and record your answers.



STUDENT BOOK: Look at the quotes on page 39.

ENGLISH PORTAL AND STUDENT BOOK: Listen to

Then re-write them and compare them with a

partner using your cellphone.

UNIT 4


UNIT 4

Work on the workbook pages from unit 4, 36-39



UNIT 4

- STUDENT BOOK: NOW YOU CAN, talk about changes in clothing customs, answer exercises A, B and C.
- STUDENT BOOK: NOW YOU CAN, discuss appearance and self-esteem, take the survey and then answer exercises B and c on your notebook.



- STUDENT BOOK: Look at the grammar presentation on pages 42 and 43.
- ENGLISH PORTAL: Complete the GRAMMAR PRACTICE exercises D and E on page 43 in your book.
- ENGLISH PORTAL: Do grammar and vocabulary activities from unit 4 on the English Portal.
- STUDENT BOOK: Answer grammar booster unit 4 pages 131- 133 to practice more.



UNIT 4

UNIT 4

- STUDENT BOOK AND THE ENGLISH PORTAL: look at the text on page 44, listen to the audio (2:24) at the same time.
- STUDENT BOOK: Answer exercise C and D on page 45, use the text on page 44.



UNIT 4

- STUDENT BOOK: Do the REVIEW on page 49. Exercises A, B, C and D. Listen to the audio for exercise A on the English portal (2:29).
- STUDENT BOOK: WRITING SKILL. Do activities A, B and C. page 48.







UNIT 4

Work on the workbook pages from unit 4, 40 - 43