



LEVEL 1 TOP NOTCH FUNDAMENTALS UNITS 6-7

UNIT 6

- STUDENT BOOK: Practice the vocabulary on page 44, 46 and 48. (Practica el vocabulario en las páginas 44, 46 y 48)
- STUDENT BOOK: Go to the vocabulary booster, page 128 and write 5 questions and answers about the colors of the clothes and shoes. (Observa el vocabulary booster en la página 128 y escribe 5 preguntas y respuestas acerca de los colores de la ropa y los zapatos)

UNIT 6

- ENGLISH PORTAL AND STUDENT BOOK: Listen to the audios from unit 6 in your student's book. (Escucha todos los audios del libro del estudiante de la unidad 6)
- ENGLISH PORTAL: Do the unit 6 listening and reading activities (Realiza las actividades de comprensión auditiva y lectora de la unidad 6 en el portal de Pearson).

UNIT 6

- STUDENT BOOK: NOW YOU CAN. Look at conversation on page 45, Give and accept a compliment and write a similar conversation in your notebook and practice it. Practice with a partner on your cell phone. (Observa la conversación en la página 45, Dar y aceptar cumplidos y escribe una conversación similar en tu cuaderno y practícala con un compañero en tu celular)
- Work on workbook pages 29-30 (Trabaja en el workbook paginas 29-30)

UNIT 6

• STUDENT BOOK: Look at the grammar presentation on pages 44, 45, 46, 48 and 49 and try to complete some of the GRAMMAR PRACTICE exercises in your book. (Analiza la presentación de la gramática en las paginas 44, 45, 46, 48 y 49, trata de completar los ejercicios de GRAMMAR PRACTICE)

UNIT 6

- ENGLISH PORTAL: Do grammar and vocabulary activities from unit 6 (Realiza las actividades de gramática y vocabulario de unidad 6)
- STUDENT BOOK: Answer grammar booster unit 6 page 139 to practice more. (Contesta en la sección grammar booster la página 139 unidad 6 para practicar más.)



UNIT 6

- STUDENT BOOK AND THE ENGLISH PORTAL: NOW YOU CAN, Ask for colors and sizes, Read and listen page 47 (2:43) on the portal and write a similar conversation, practice it with a partner and record an audio. (Lee y escucha el audio de la página 47 en el portal y escribe una conversación similar.)
- STUDENT BOOK AND THE ENGLISH PORTAL: NOW YOU CAN, Describe clothes, Read and listen page 49 (2:46) on the portal and write a similar conversation, practice it with a partner and record an audio. (Describe ropa, lee y escucha el audio de la pagina 49, escribe una conversación similar y practícala con un compañero graben un audio.)

UNIT 6

- STUDENT BOOK AND THE ENGLISH PORTAL: Look at the vocabulary on page 46 (Observa el vocabulario en la pagina 46)
- STUDENT BOOK AND THE ENGLISH PORTAL: Listen to the audio on the English Portal (2:42) and answer exercise 5 on page 47, LISTENING COMPRE-HENSION (Escucha el audio en el portal (2:42) y contesta ejercicio 5 de la pagina 47)



UNIT 6

- ENGLISH PORTAL AND STUDENT BOOK: Listen to the audio from the reading on page 50 on the portal (2:48) (Escucha el audio (2:48) del Reading de la página 50)
- STUDENT BOOK: Complete Exercises 2 and 3: READING COMPREHENSION on page 50 (Contesta Ejercicio 2 y 3 en la pagina 50)
- Work on the workbook pages from unit 6, 31-35. (Trabaja en el workbook en todas las páginas de la unidad 6.)




UNIT 6

- STUDENT BOOK: Look at pictures on page 51, and write about what you think the people are saying. (Observa las imágenes de la página 51 y escribe acerca de lo que piensas que la gente está diciendo.)
- STUDENT BOOK: Write about clothes you need, you want, and you like, and about clothes you have or don't have. Look at example on page 51. Use page 147 WRITING BOOSTER to guide your writing. (Escribe acerca de ropa que necesitas, quieres y te gusta, ropa que tienes o no tienes, observa el ejemplo en la pagina 51 y utiliza la sección Writing booster de la pagina 147.)



- STUDENT BOOK: Practice the vocabulary on page 52, 54 and 56. (Practica el vocabulario en las páginas 52, 54 y 56)
- STUDENT BOOK: Go to the vocabulary booster, page 128 and write 4 sentences using the simple present tense and frequency adverbs or time expressions. (Observa el vocabulary booster en la página 128 y escribe 5 frases usando el presente simple y adverbios de frecuencia o expresiones de tiempo)







LEVEL 2 TOP NOTCH FUNDAMENTALS

UNITS 13-14

UNIT 13

- STUDENT BOOK: Practice the vocabulary on page 104, 106 and 108.
- STUDENT BOOK: Look at the vocabulary on page 104 and complete Exercise 2.
- THE ENGLISH PORTAL: Do listening and vocabulary exercises on the portal unit 13.

UNIT 13

- STUDENT BOOK: Tell your partner about your abilities, look at exercise 3 on page 104. Use WhatsApp send each other audios.
- STUDENT BOOK: NOW YOU CAN on page 105. Discuss your abilities. Write a similar conversation and practice with a classmate on your cell phone.

UNIT 13

• STUDENT BOOK: Look at the grammar presentation on pages 105, 106 and 108 and try to complete some of the GRAMMAR PRACTICE exercises in your book.



UNIT 13

- STUDENT BOOK: Answer the grammar booster on page 144 unit 13.
- THE ENGLISH PORTAL: Do grammar and vocabulary exercises unit 13.

UNIT 13

- STUDENT BOOK: NOW YOU CAN on page 107. Politely decline an invitation. Write a similar conversation and practice with a classmate on your cell phone.
- ENGLISH PORTAL AND STUDENT BOOK: Look at the vocabulary on page 108. Listen to the audio (5:11) and complete Exercise 4, LISTENING COMPREHENSION on page 109.



UNIT 13

- STUDENT BOOK: NOW YOU CAN on page 109. Ask for and agree to do a favor, look at the conversation and write a similar one on your notebook.
- STUDENT BOOK AND ENGLISH PORTAL: EXTENSION on page 110. Read the text and listen to the audio at the same time (5:16). Complete exercises 2 and 3 on page 110.



UNIT 13

• STUDENT BOOK: WRITING page 111, describe some things people can and can't do when they are 80 years old. Use writing booster to guide your writing page 149.



UNIT 13

- STUDENT BOOK: Review page 111, create a conversation for the people in the pictures.
- Work on the workbook pages from unit 13, 77-82.



UNIT 14

- STUDENT BOOK: Practice the vocabulary on page 112, 113, 114, and 116.
- THE ENGLISH PORTAL: Do listening and vocabulary exercises on the portal unit 14.







- STUDENT BOOK: Look at exercise 3 and 6 on page 112. Use WhatsApp send each other audios. Ask and answer questions.
- STUDENT BOOK: NOW YOU CAN on page 113. Get to know someone's life story. Write a similar conversation and practice with a classmate on your cell phone.







LEVEL 3 TOP NOTCH 1 **UNITS 4-5**

UNIT 4

- STUDENT BOOK AND ENGLISH PORTAL: Look at PRONUNCIATION exercise A on page 43, listen to the audio (2:28) and practice. Complete exercise B.
- STUDENT BOOK: NOW YOU CAN: Look at the menu on page 43 and write down some foods, include 2 or 3 for each category. Practice ordering from the menu with your partner on your cell phone.

UNIT 4

STUDENT BOOK: NOW YOU CAN page 45, plan your meal, read the menu and choose what you would like to order, exercise A and then do exercise B on your notebook. Create a conversation, Exercise B, and practice with 2 other classmates on your cell phone.

UNIT 4

STUDENT BOOK: ORAL REVIEW, create a story about the pictures on page 49 work with a partner to practice.

UNIT 5

- STUDENT BOOK: PREVIEW. Look at the add on page 50 and circle the new words. Look them up in a dictionary to check their meaning.
- STUDENT BOOK: Exercise B: Talk about a product you need and why you need it page 50, record yourself with your phone.

UNIT 5

- STUDENT BOOK AND ENGLISH PORTAL: Exercise C on page 51. PHOTO STORY. Read and listen to the audio (3:03) from the portal.
- STUDENT BOOK: Do Exercise D, FOCUS ON LAN-GUAGE on page 51.
- STUDENT BOOK: Speaking: Complete the chart with the name of the product and the reason you want to replace it. Explain why you need to replace them. Record yourself with your cell phone.

UNIT 5

UNIT 5


the same page.

- STUDENT BOOK: Look at the vocabulary on pages 50, 53, 54, and 56 and practice it.
- **ENGLISH PORTAL AND STUDENT BOOK: Listen to** the audios of unit 5 on the English portal.



UNIT 5

- STUDENT BOOK AND THE ENGLISH PORTAL: Look at vocabulary on page 54 and classify the vocabulary in exercise B.
- STUDENT BOOK AND THE ENGLISH PORTAL: Listen to the audio (3:15) on page 55, LISTEN TO PRE-DICT and answer exercise C.

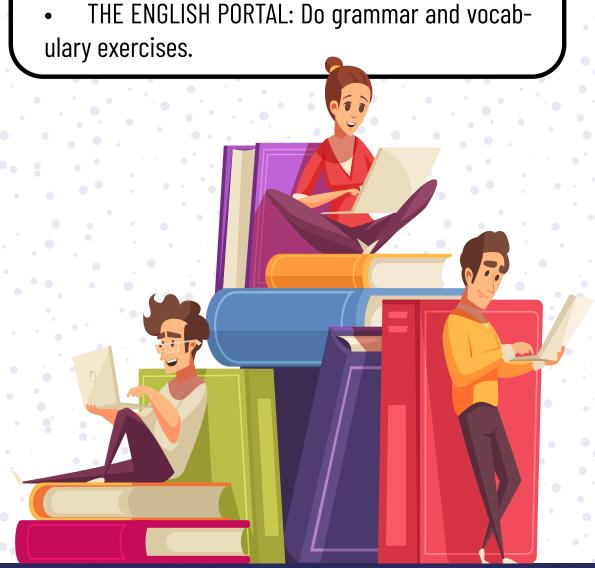


- THE ENGLISH PORTAL: Do listening and reading exercises.
- STUDENT BOOK: NOW YOU CAN. Look at conversation on page 53 Recommend a brand or model, and write a similar conversation in your notebook and practice it.



UNIT 5





STUDENT BOOK: Look at grammar presenta-

STUDENT BOOK: Complete Exercise B, vocabu-

tions on page 52 and complete Exercises A and B on

lary and grammar practice on page 53.

- STUDENT BOOK: Answer the grammar booster unit 5 pages 130-131.
- Work on the workbook pages from unit 5, pages 40-43.





LEVEL 4 TOP NOTCH 1 UNITS 9-10

UNIT 9

- STUDENT BOOK AND ENGLISH PORTAL: Look at PRONUNCIATION exercise A on page 105, listen to the audio (5:15) and practice. Do exercise B.
- STUDENT BOOK AND ENGLISH PORTAL: NOW YOU CAN: Understand airport announcements, look at the announcement on page 105 and listen to the audio (5:16). Complete Exercise B with a partner and practice on your cell phone.

UNIT 9

• STUDENT BOOK: NOW YOU CAN, describe transportation problems, check all the means of transportation in Exercise A, page 107. Notepadding, choose a time you had transportation problems and make notes in Exercise C. Tell you story, record yourself on your cell phone.

UNIT 9

• STUDENT BOOK: Answer the review on page 108 exercises A, B, and C. Listen to the audio for exercise A on the portal (5:20).

UNIT 9

• STUDENT BOOK: ORAL REVIEW, create questions about the pictures on page 109, write them in your notebook and practice them with a partner. Record them with your phone.



UNIT 10

- STUDENT BOOK: Read the PREVIEW page 110 and then discuss the questions in exercise B with a partner.
- STUDENT BOOK AND THE ENGLISH PORTAL: Look at the PHOTO STORY on page 111 and listen to the audio (5:24) and read it at the same time.
- STUDENT BOOK: Answer exercise D on page 111 using the photo story.



UNIT 10

- STUDENT BOOK: Look at the vocabulary on pages 115 and 118 and practice it.
- STUDENT BOOK AND ENGLISH PORTAL: Read and listen (5:32) to the vocabulary in Exercise A on page 115. Listen to the audio (5:33) and complete Exercise B, LISTEN FOR DETAILS, on page 115.




UNIT 10

- ENGLISH PORTAL: Do listening and reading activities
- STUDENT BOOK: NOW YOU CAN page 115, Bargain for a lower price, look at the pictures and create a conversation. Practice with a partner on your cell phone.



UNIT 10

• STUDENT BOOK: Look at the grammar presentation on pages 112 and 114 and answer GRAMMAR PRACTICE exercises.



UNIT 10

- ENGLISH PORTAL: Do grammar and vocabulary activities
- STUDENT BOOK: Answer grammar booster unit 10 pages 140-141 to practice more.





UNIT 10

• Work on the workbook pages from unit 10 pages 85-88.





LEVEL 5 TOP NOTCH 2

UNITS 4-5

UNIT 4

- STUDENT BOOK: Look at vocabulary on page 40 and answer questions on exercise B.
- STUDENT BOOK: Look at conversation on page 41 practice it with a partner send audios, then create a similar conversation use the NOW YOU CAN section.

UNIT 4

• STUDENT BOOK: NOW YOU CAN page 47, discuss good and bad driving, complete the survey exercise A and then do exercise B on your notebook.

UNIT 4

• STUDENT BOOK: ORAL REVIEW, create a story about the pictures on page 49 work with a partner.

UNIT 5

- STUDENT BOOK: PREVIEW. Look at the add on page 50 and circle the new words. Look them up in a dictionary to check their meaning.
- STUDENT BOOK: SPEAKING: Answer the table on page 51 then explain each service and how you get it, record yourself with your phone.

UNIT 5

- STUDENT BOOK AND ENGLISH PORTAL: Exercise C on page 51. PHOTO STORY. Read and listen to the audio (3:03) from the portal.
- STUDENT BOOK: Do Exercise D, FOCUS ON LAN-GUAGE on page 51.



UNIT 5

- STUDENT BOOK: Look at the vocabulary on pages 50, 52, 58, and practice it.
- ENGLISH PORTAL AND STUDENT BOOK: Listen to the audios of unit 5 on the English portal.



UNIT 5

- STUDENT BOOK AND THE ENGLISH PORTAL: Look at vocabulary on page 52, then listen to the audio (3:05) and answer exercise B.
- STUDENT BOOK: Look at the question on page 50 exercise B and discuss it with a partner, send each other audios.



UNIT 5

- THE ENGLISH PORTAL: Do listening and reading exercises.
- STUDENT BOOK: NOW YOU CAN. Look at conversation on page 53 Ask for something in a store and write a similar conversation on your notebook and practice it.



UNIT 5

Work on workbook pages 36-38



- STUDENT BOOK: Look at grammar presentations on pages 52 and 54.
- STUDENT BOOK AND THE ENGLISH PORTAL: Do grammar and vocabulary exercises.









LEVEL 6 TOP NOTCH 2

UNITS 9-10

UNIT 9

• STUDENT BOOK: NOW YOU CAN, Troubleshoot a problem, look at the conversation on page 101 and write a similar conversation on your notebook and practice it with a partner.

UNIT 9

• STUDENT BOOK: NOW YOU CAN, Compare product features, complete conversation on page 103 using the information provided and practice it with a partner.



UNIT 9

- STUDENT BOOK: Look at TO DO list on page 101 and answer pages A & B.
- STUDENT BOOK: Look the grammar table on page 102 and write five statements comparing things, exercise B.

UNIT 9

• STUDENT BOOK: ORAL REVIEW page 109, Look at the photos and create a conversation for each situation, write them on your notebook and practice it with a partner and record it with your phone.



UNIT 10

- STUDENT BOOK: Practice the vocabulary on pages 110, 114, 116.
- STUDENT BOOK: Look at the situations on page 119 and think what would you do on each and what you should do, answer each question and record the answers on your phone.



UNIT 10

- STUDENT BOOK: Look at the situations on the PREVIEW page 110 and then discuss the questions on exercise A with a partner.
- STUDENT BOOK AND THE ENGLISH PORTAL: Look at the PHOTO STORY on page 111 and listen to the audio (5:18) and read it at the same time.
- STUDENT BOOK: Answer exercise C and B on page 111 using the photo story.



UNIT 10


• STUDENT BOOK: Write about Matt's dilemma in the photo story on page 111, writing activity on page 120 use the guided writing practice unit 10 on page 152 (writing booster).



UNIT 10

- ENGLISH PORTAL: Do listening and reading activities
- STUDENT BOOK: NOW YOU CAN page 113, Discuss ethical choices, look at pictures and complete the conversation.





UNIT 10

• STUDENT BOOK: Look at the grammar presentation on pages 112 and 114 and answer GRAMMAR PRACTICE exercises A & B.



- ENGLISH PORTAL: Do grammar and vocabulary activities
- STUDENT BOOK: Answer grammar booster unit 10 pages 140-142 to practice more.







LEVEL 7 TOP NOTCH 3 UNITS 4-5

UNIT 4

- STUDENT BOOK AND ENGLISH PORTAL: Look at PRONUNCIATION exercise A on page 41, listen to the audio (2:22) and practice. Complete exercise B with a partner.
- STUDENT BOOK: NOW YOU CAN: Recommend a book, Write some notes about a book you read on page 41. Create a conversation and practice with your partner on your cell phone.

UNIT 5

- STUDENT BOOK AND ENGLISH PORTAL: Exercise B on page 51. PHOTO STORY. Read and listen to the audio (3:02) from the portal.
- STUDENT BOOK: Do Exercise C, FOCUS ON LAN-GUAGE on page 51.
- STUDENT BOOK: Speaking page 51: Write advantages and disadvantage. Compare opinions with a partner.

UNIT 5

- THE ENGLISH PORTAL: Do listening and reading exercises.
- STUDENT BOOK: NOW YOU CAN. Tell someone about the news on page 55. Complete exercises A, B and C, find a partner to practice your conversation with.

UNIT 5

• Work on the workbook pages from unit 5, pages 44-54

UNIT 4

• STUDENT BOOK: ORAL REVIEW, create a conversation for the man and woman in the pictures page 49 work with a partner to practice.

UNIT 5

- STUDENT BOOK: Look at the vocabulary on pages 54, and 58 and practice it.
- ENGLISH PORTAL AND STUDENT BOOK: Listen to the audios of unit 5 on the portal.



UNIT 5

• STUDENT BOOK: Look at grammar presentations on pages 52 and 54 and complete all the Grammar Practice Exercises.

UNIT 5

- STUDENT BOOK: PREVIEW. Look at the news stories on page 50 and circle the new words. Look them up in a dictionary to check their meaning.
- STUDENT BOOK: Exercise A page 50: Talk about one or more of the topics about the content of the news with your partner on your cell phone.



UNIT 5

- STUDENT BOOK AND THE ENGLISH PORTAL: Look at vocabulary on page 54 and listen to the audio (3:07) LISTEN TO INFER in exercise B.
- STUDENT BOOK AND THE ENGLISH PORTAL: Listen to the audio (3:08) on page 54, LISTEN TO CONFIRM INFORMATION and answer exercise C.



- STUDENT BOOK AND THE ENGLISH PORTAL: Do grammar and vocabulary exercises.
- STUDENT BOOK: Answer the grammar booster unit 5 pages 133-134.









LEVEL 8 TOP NOTCH 3 UNITS 9-10

UNIT 9

- STUDENT BOOK AND ENGLISH PORTAL: Look at PRONUNCIATION exercise A on page 101, listen to the audio (5:08) and practice.
- STUDENT BOOK AND ENGLISH PORTAL: NOW YOU CAN: Discuss controversial issues politely on page 103. Create a conversation with a partner and practice on your cell phone.

UNIT 9

• STUDENT BOOK: ORAL REVIEW, create conversation between the people in the pictures on page 109, write them in your notebook and practice them with a partner. Record them with your phone.

UNIT 10

- STUDENT BOOK: Look at the PREVIEW page 110 and then discuss the questions in exercise B with a partner.
- STUDENT BOOK AND THE ENGLISH PORTAL: Look at the PHOTO STORY on page 111 and listen to the audio (5:23) and read it at the same time.
- STUDENT BOOK: Answer exercise D on page 111 using the photo story.

UNIT 10

• STUDENT BOOK: Look at the vocabulary on pages 114, 116 and 118 and practice it.
STUDENT BOOK AND ENGLISH PORTAL: Read and

listen (5:30, 5:31 and 5:32) to the vocabulary in Exercise A on page 114. Listen to the audio (5:33) and complete Exercise B, LISTEN TO INFER, and Exercise C (5:34)



UNIT 10

- ENGLISH PORTAL: Do listening and reading activities
- STUDENT BOOK: NOW YOU CAN page 113, Describe a geographical location, look at the pictures and create a conversation. Practice with a partner on your cell phone.



UNIT 10

• STUDENT BOOK: Look at the grammar presentation on pages 112 and 115 and answer all the GRAMMAR PRACTICE exercises.


UNIT 10

- ENGLISH PORTAL: Do grammar and vocabulary activities for unit 10
- STUDENT BOOK: Answer grammar booster unit 10 pages 143-145 to practice more.



UNIT 10

• Work on the workbook pages from unit 10 pages 96-98.




UNIT 10

- STUDENT BOOK AND ENGLISH PORTAL: Look at PRONUNCIATION exercise A on page 112, listen to the audio (5:25) and practice.
- STUDENT BOOK AND ENGLISH PORTAL: Look at the Conversation Model on page 113, read and listen (5:26) and then practice with a partner. Record yourself and check your rhythm and intonation.



- STUDENT BOOK AND ENGLISH PORTAL: Conversation Model on page 115. Read and listen to someone warning about a risk (5:35). Listen again and practice the pronunciation.
- STUDENT BOOK: NOW YOU CAN page 115, Warn about a possible risk, create a conversation with the vocabulary. Practice with a partner on your cell phone.









LEVEL 9 SUMMIT 1 UNITS 5

UNIT 5

- STUDENT BOOK: PREVIEW. Look at the questionnaire about your ideal community on page 50 and circle the new words. Look them up in a dictionary to check their meaning.
- STUDENT BOOK: Complete exercise B, write a definition for each of the location types in your own words. Compare with a partner on your cell phone.

UNIT 5

- STUDENT BOOK AND ENGLISH PORTAL: Exercise D on page 51. SPOTLIGHT Read and listen to the audio (3:02) from the portal.
- STUDENT BOOK: Do Exercise E and also exercise F on page 51.
- STUDENT BOOK: SPEAKING: List the pros and cons of living in a small town, a big city and a suburb. Compare your opinions with a partner on Whatsapp.

UNIT 5

- STUDENT BOOK: Look at the vocabulary in exercises A, B and C on page 52.
- ENGLISH PORTAL AND STUDENT BOOK: Listen to the audios from unit 5 in the student's book
- ENGLISH PORTAL: Do the listening and reading activities from unit 5.

UNIT 5

- STUDENT BOOK: Look at the grammar presentation on pages 52 and 54.
- ENGLISH PORTAL: Complete the UNDERSTANING THE GRAMMAR, NOTICE THE GRAMMAR, and GRAMMAR PRACTICE on pages 52, 53, 54 and 55.



UNIT 5

- ENGLISH PORTAL: Do grammar and vocabulary activities from unit 5 on the portal.
- STUDENT BOOK: Answer grammar booster unit 5 pages 133-134 to practice more.



UNIT 5

• STUDENT BOOK: NOW YOU CAN. Politely ask someone not to do something, on page 53. Exercise C, notepadding, make a list of situations in which you would probably ask for permission to do something. Create a similar conversation and call up a partner to practice with.



UNIT 5


- STUDENT BOOK: GRAMMAR SPOTLIGHT: Read and listen to the interview responses, notice the grammar on page 54 (3:07). Complete exercise B, express your ideas. Which of the examples of public behavior described in the interviews bug you the most? Call a partner and compare your opinions.
- ENGLISH PORTAL AND STUDENT BOOK: Listen to the audios of unit 5 on the portal.





UNIT 5

- THE ENGLISH PORTAL: Do listening and reading exercises.
- STUDENT BOOK: NOW YOU CAN. Complain about public conduct on page 55, Notepadding, make a list of your pet peeves in public places. Apply the grammar, exercise B, work with a partner to role play an on the street interview, use the grammar spotlight as a guide. Exercise C, tell us your opinion: record your answer.



UNIT 5

• Work on workbook pages 44- 54



- STUDENT BOOK AND THE ENGLISH PORTAL: Read and listen to the interview on page 56. Do you agree with Miller's advice? Record your answer on your cell phone and share it with a classmate.
- STUDENT BOOK: Complete Classify, exercise C and Understand meaning from context, exercise D and Critical Thinking, exercise E on page 57

